



HOW TO READ THE SITES TILE

Fusion Connect Client Portal

Resources

Watch a Video:

How To Read The Sites Tile

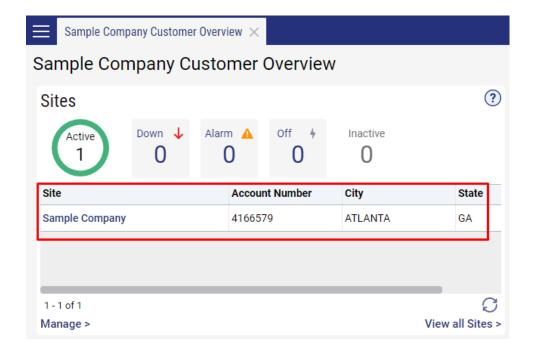
More Resources:

See a complete list of Fusion Connect Client Portal self-support documents here:

https://www.fusionconnect.com/support/portal-support

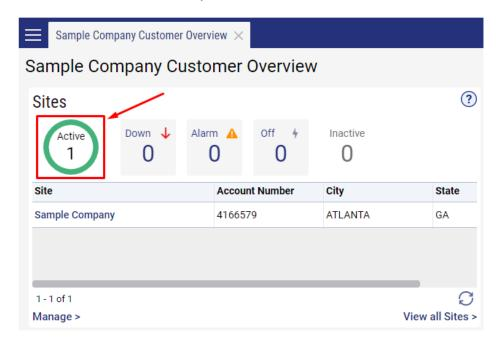
How do I read the Sites tile?

The Sites tile shows a list of the sites on your account, including the Site name, its unique Account Number, and the City and State in which that site is located:



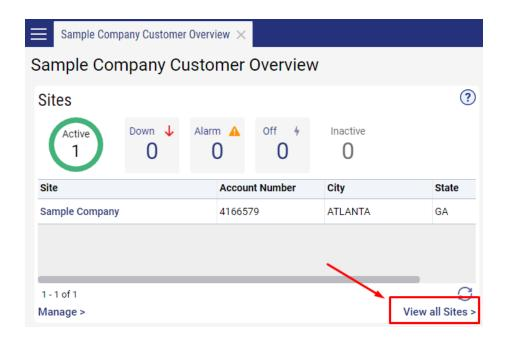
Connect. Protect. Accelerate.

You will also see the number of your active Sites:

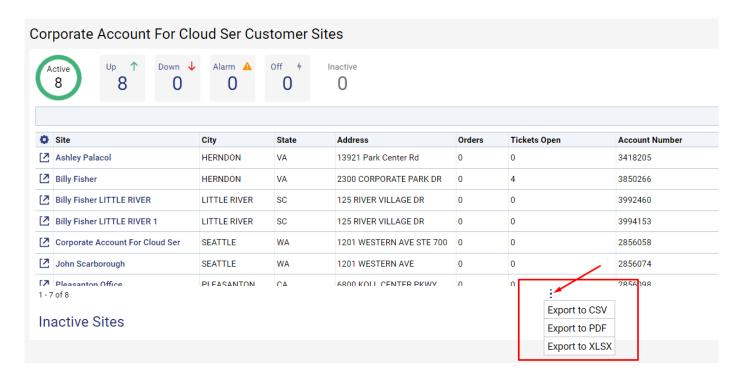


Note: If you have any of Fusion Connect's Internet Access Services and/or Fusion Connect's SDWAN services, you will also see an indicator in this section if any of those services are Down, or Inactive. (The Alarm and Off features are still under construction and will be made available at a later date.)

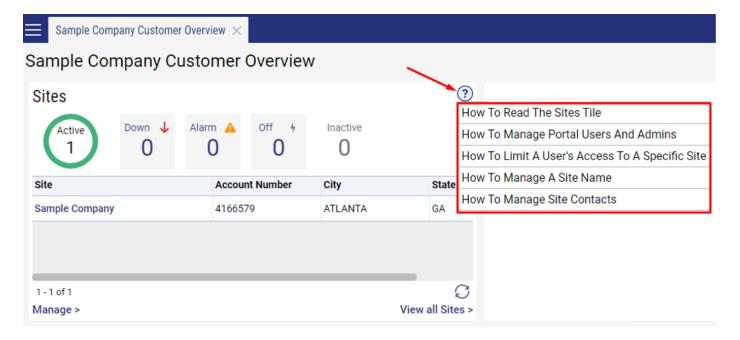
You can access all sites by clicking the View all Sites link:



Here, you can export this list by clicking the three-dot menu icon and choosing an Export option:



You can click the **Help (?) icon** (top right corner), to access helpful "How To" links to PDF User Guides which also provide quick clip video(s) for each section of the Tile:



Connect. Protect. Accelerate.